

ASTM E 90 SOUND TRANSMISSION LOSS TEST REPORT

Rendered to:

THERMA-TRU DOORS

SERIES/MODEL: Classic-Craft, Fiber-Classic, and Smooth-Star

TYPE: 3/6-8 Impact Rated Full Lite Side Hinged Door

	Summary of Test Results				
ATI Data File No.	Leaf Description	STC	OITC	EWNR	
74366.01A*	Fiberglass skins and expanded foam core with 1" IG (1/8" tempered exterior, 1/2" air space, 3/8" laminated interior) Glass temperature - 75°F, inoperable test	26	28	30	
74366.01B Fiberglass skins and expanded foam core with 1" IG (1/8" tempered exterior, 1/2" air space, 3/8" laminated interior) Glass temperature - 75°F, operable test		25	26	29	

^{* -} This test was not performed in accordance with ASTM E90 because the door system was not operable. The door leaf was sealed on both sides with duct tape.

Reference should be made to ATI Report No. 74366.01-113-11 for complete test specimen description. The complete test results are listed in Appendix B.

130 Derry Court York, PA 17406-8405 phone: 717-764-7700 fax: 717-764-4129 www.archtest.com



ACOUSTICAL PERFORMANCE TEST REPORT

Rendered to:

THERMA-TRU DOORS 118 Industrial Drive Edgerton, Ohio 73517

Report No: 74366.01-113-11
Test Date: 08/15/07
Report Date: 12/05/07
Expiration Date: 08/15/11

Test Sample Identification:

Series/Model: Classic-Craft, Fiber-Classic, and Smooth-Star

Type: 3/6-8 Impact Rated Full Lite Side Hinged Door

Overall Size: 37-7/8" by 82-1/8"

Leaf Size: 36" by 79-1/4"

Leaf Description: Fiberglass Skins and Expanded Foam Core

Leaf Glazing: 1" IG (1/8" Tempered Exterior, 1/2" Air Space, 3/8" Laminated Interior)

Project Scope: Architectural Testing, Inc. was contracted by Therma-Tru Doors to conduct sound transmission loss tests on a Series/Model Classic-Craft, Fiber-Classic, and Smooth-Star, 3/6-8 impact rated full lite side hinged door. A summary of the results is listed in the Test Results section and the complete test data is included as Appendix B of this report. The sample was provided by the client.

www.archtest.com



Test Methods: The acoustical tests were conducted in accordance with the following:

ASTM E 90-04, Standard Test Method for Laboratory Measurement of Airborne Sound Transmission Loss of Building Partitions.*

ASTM E 413-04, Classification for Rating Sound Insulation.

ASTM E 1332-90 (Re-approved 2003), Standard Classification for Determination of Outdoor-Indoor Transmission Class.

ASTM E 2235-04, Standard Test Method for Determination of Decay Rates for Use in Sound Insulation Test Methods.

* - For test number 74366.01A, the following deviation from the standard was performed: The door was testing in a sealed condition and was not operable during the test. The door leaf was sealed on both sides with duct tape.

Test Equipment: The equipment used to conduct these tests meets the requirements of ASTM E 90. The microphones were calibrated before conducting sound transmission loss tests. The test equipment and test chamber descriptions are listed in Appendix A.

Sample Installation:

Sound transmission loss tests were initially performed on a filler wall that was designed to test 40" by 86" and 80" by 86" test specimens. The filler wall achieved an STC rating of 64.

The 40" by 86" plug was removed from the filler wall assembly. The door system was placed on a foam isolation pad in the test opening. Duct seal was used to seal the perimeter of the test specimen to the test opening on both sides. The interior side of the door frame, when installed, was approximately 1/4" from being flush with the receiving room side of the filler wall. A stethoscope was used to check for any abnormal air leaks around the test specimen prior to testing. The door panel was opened and closed at least five times prior to testing.

Test Procedure: The door was closed and latched for this test. The sound transmission loss test consisted of the following measurements: One background noise sound pressure level and five sound absorption measurements were conducted at each of the five microphone positions. Two sound pressure level measurements were made simultaneously in both rooms, at each of the five microphone positions. The air temperature and relative humidity conditions were monitored and recorded during the background, absorption, source, and receive room measurements.



Sample Descriptions:

Door Construction:

_		Main Frame	Leaf
Size		37-7/8" by 82-1/8"	36" by 79-1/4"
Thickness		4-1/2"	1-3/4"
Co	rners	Coped	Butted
	Fasteners	Screws	Glue
	Seal Method	Sealant	None
Ma	aterial	Wood	See below
	Reinforcement	N/A	N/A
	Thermal Break Material	N/A	N/A
Da	ylight Opening Size	N/A	20-7/8" by 63"

Leaf Materials:

Layers (outside to inside) Layer Description (material and thickness)	
1	0.085" Fiberglass skin
2	1.559" Expanded foam
3	0.085" Fiberglass skin

Comments: The lock stile was constructed from 3-5/8" by 1-1/2" plywood. The hinge stile was constructed from 7/8" by 1/2" wood. The top rail contained a composite member measuring 1" by 1-1/2". The bottom rail contained a composite member measuring 7/8" by 1-1/2". The door knob and deadbolt holes were reinforced by the lock stile. The hinge stile and lock stile were capped with 5/16" by 1-5/16" wood.



Sample Descriptions: (Continued)

Glazing:

Measured Overall Insulation Glass Unit Thickness		0.996"
Spacer Type	Spacer Type Aluminum butyl composite	

	Exterior Sheet	Gap	Interior Sheet
Measured Thickness	0.123"	0.505"	0.123", 0.090", 0.155"
Muntin Pattern	N/A	N/A	N/A
Material	Tempered	Air*	Laminated
Laminate Material	N/A	N/A	PVB

Glazing Method	Interior pressure glazed	
Glazing Material	Cellular glazing tape	
Glazing Bead Material	Aluminum	

Components:

	ТҮРЕ	QUANTITY	LOCATION			
Wea	Weatherstrip					
	Foam filled leaf gasket	1 Row	Head and jambs			
	Triple leaf flexible door sweep with 1/2" bulb gasket	1	Leaf bottom rail			
Har	dware					
	Full mortise butt hinge	4	Hinge jamb, hinge stile			
	Dead bolt assembly	1	Lock stile			
	Adjustable threshold	1	Sill			
	Door knob	1	Lock stile			
	Strike plate	2	Lock jamb			
Drainage						
	Sloped sill	N/A	N/A			

 $^{*-}Stated\ per\ Client/Manufacturer,\ N/A-Non\ Applicable$



Comments: The weight of the door leaf was 94 lbs. The client did not supply drawings on the Series/Model Classic-Craft, Fiber-Classic, and Smooth-Star, 3/6-8 impact rated full lite side hinged door. The door was disassembled, and the components will be retained by ATI for four years. Photographs of the test specimen are included in Appendix C.

Test Results: The STC (Sound Transmission Class) and EWNR (Exterior Wall Noise Reduction) rating was calculated in accordance with ASTM E 413. The OITC (Outdoor-Indoor Transmission Class) was calculated in accordance with ASTM E 1332. A summary of the sound transmission loss test results on the Series/Model Classic-Craft, Fiber-Classic, and Smooth-Star, 3/6-8 impact rated full lite side hinged door is listed below.

Summary of Test Results					
ATI Data File No.	Leaf Description	STC	OITC	EWNR	
74366.01A*	Fiberglass skins and expanded foam core with 1" IG (1/8" tempered exterior, 1/2" air space, 3/8" laminated interior) Glass temperature - 75°F, inoperable test	26	28	30	
Fiberglass skins and expanded foam core with 1" IG (1/8" tempered exterior, 1/2" air space, 3/8" laminated interior) Glass temperature - 75°F, operable test		25	26	29	

^{* -} This test was not performed in accordance with ASTM E90 because the door system was not operable. The door leaf was sealed on both sides with duct tape.

The complete test results are listed in Appendix B. Flanking limit tests and reference specimen tests are available upon request.





Detailed drawings, data sheets, representative samples of test specimens, a copy of this report, or other pertinent project documentation will be retained by Architectural Testing, Inc. for a period of four years from the original test date. At the end of this retention period, such materials shall be discarded without notice and the service life of this report will expire. Results obtained are tested values and were secured by using the designated test methods. This report does not constitute certification of this product nor an opinion or endorsement by this laboratory. It is the exclusive property of the client so named herein and relates only to the specimen(s) tested. This report may not be reproduced, except in full, without the written approval of Architectural Testing, Inc.

For ARCHITECTURAL TESTING, INC:

Kurt A. Golden Senior Technician - Acoustical Testing Todd D. Kister Laboratory Supervisor - Acoustical Testing

KAG:crc

Attachments (pages): This report is complete only when all attachments listed are included.

Appendix-A: Equipment description (1)
Appendix-B: Complete test results (6)
Appendix G: Photographs (1)

Appendix-C: Photographs (1)



74366.01-113-11 Page 7 of 7



Revision Log

<u>Rev. #</u>	Date	Page(s)	Revision(s)
0	12/05/07	N/A	Original Report Issue



Appendix A

Instrumentation:

Instrument	Manufacturer	Model	Description	ATI Number
Analyzer	Agilent Technologies	35670A	Dynamic signal analyzer	Y002929
Receive Room Microphone	G.R.A.S.	40AR	1/2", pressure type, condenser microphone	Y003246
Source Room Microphone	G.R.A.S.	40AR	1/2", pressure type, condenser microphone	Y003245
Receive Room Preamp	G.R.A.S.	26AK	1/2" preamplifier	Y003249
Source Room Preamp	G.R.A.S.	26AK	1/2" preamplifier	Y003248
Microphone Calibrator	Bruel & Kjaer	4228	Pistonphone calibrator	Y002816
Noise Source	Delta Electronics	SNG-1	Two, non-coherelated "Pink" noise signals	Y002181
Equalizer	Rane	RPE228	Programmable EQ	Y002180
Power Amplifiers	Renkus-Heinz	P2000	2 - Amplifiers	Y002179 Y001779
Receive Room Loudspeakers	Renkus-Heinz	Trap Jr/9"	2 - Loudspeakers	Y001784 Y001785
Source Room Loudspeakers	Renkus-Heinz	Trap Jr/9"	2 - Loudspeakers	Y002649 Y002650

Test Chamber:

	Volume	Description
Receiving Room	8291.3 ft ³ (234 m ³)	Rotating vane and stationary diffusers. Temperature and humidity controlled. Isolation pads under the floor.
Source Room	7296.3 ft ³ (206.6 m ³)	Stationary diffusers only. Temperature and humidity controlled.

	Maximum Size	Description
TI Test Opening	14 It wide by 10 It high	Vibration break between source and receive
TL Test Opening		rooms.



Appendix B

Complete Test Results



SOUND TRANSMISSION LOSS and EXTERIOR WALL NOISE REDUCTION

Architectural Testing

ASTM E90

ATI No. 74366.01A **Date** 08/15/07

Client Therma-Tru Doors

Specimen Classic-Craft, Fiber-Classic and Smooth-Star, side hinged door with full light, impact

glazing with 1" IG(1/8" tempered exterior, 1/2" air space, 3/8" laminated interior),

inoperable test, sealed with duct tape, Glass temperature 75F

Specimen Area 19.81 Sq Ft
Filler Area 120.19 Sq Ft
Operator Kurt A. Golden

	Bkgrd	Absorp	Source	Receive	Filler	Specimen
Temp F	76.4	77.5	74.8	76.6	73.8	76.3
RH %	44.0	41.7	42.9	43.1	62.0	42.9

	Bkgrd	Absorp	Source	Receive	Filler	Specimen	95%	No. of	Trans
Freq	SPL	(Sabines	SPL	SPL	TL	TL	Conf	Defici-	Coef
(Hz)	(dB)	/Sq Ft)	(dB)	(dB)	(dB)	(dB)	Limit	encies	Diff
80	39.8	51.6	85.4	57.4	31.9	25	1.55	0	0.2
100	39.1	57.1	87.2	59.9	35.8	24	3.54	0	5.2
125	40.5	51.2	93.6	58.2	43.1	33	2.92	0	4.0
160	44.1	52.5	95.1	64.6	46.3	26	0.94	0	12.3
200	46.2	51.7	99.5	70.5	51.3	25	1.00	0	18.6
250	41.6	58.9	100.8	68.5	51.5	27	1.33	0	16.2
315	38.8	60.1	98.9	66.4	56.6	28	0.60	0	21.0
400	35.4	64.2	98.5	65.4	60.0	28	0.66	0	24.2
500	33.8	60.9	99.8	66.4	59.0	29	0.71	0	22.7
630	27.1	58.2	102.1	67.8	63.1	30	0.71	0	25.7
800	26.0	61.8	102.1	65.3	65.0	32	0.67	0	25.3
1000	23.7	65.6	101.5	63.9	66.7	32	0.56	0	26.5
1250	23.7	71.3	105.4	70.1	73.8	30	0.47	0	36.3
1600	18.6	73.6	111.6	83.6	75.9	22	0.28	8	45.8
2000	13.2	78.8	107.1	73.8	75.7	27	0.46	3	40.5
2500	7.5	89.4	105.7	59.0	75.4	40	0.21	0	27.4
3150	7.1	106.7	106.8	54.5	76.9	45	0.28	0	24.1
4000	6.7	131.2	105.4	52.7	78.6	45	0.49	0	26.3
5000	7.0	170.4	103.7	47.4	80.5	47	0.55	0	25.8

STC Rating = 26 (Sound Transmission Class)

Deficiencies = 11 (Number of deficiencies versus contour curve)

OITC Rating = 28 (Outdoor/Indoor Transmission Class)

EWNR Rating= 30 (Exterior Wall Noise Reduction)

Note: The acoustical chambers are qualified for measurements down to 80 hertz.

Data reported below 80 hertz is for reference only.



ATI No. 74366.01A **Date** 08/15/07

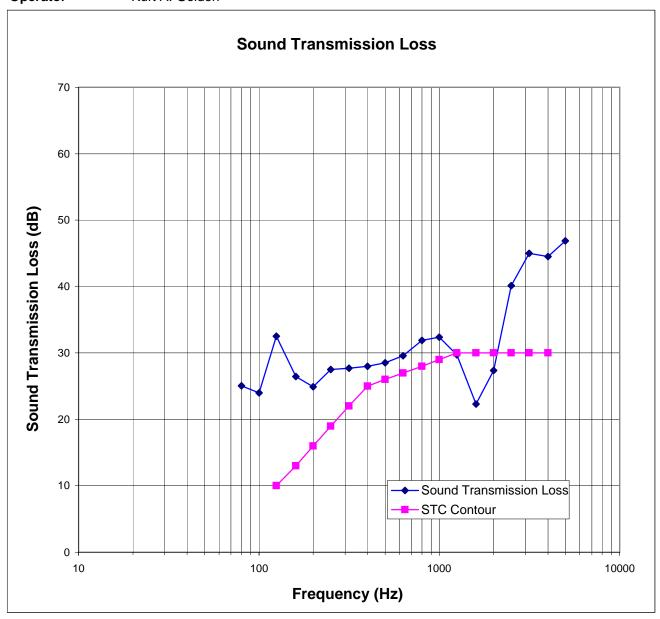
Client Therma-Tru Doors

Specimen Classic-Craft, Fiber-Classic and Smooth-Star, side hinged door with full light, impact

glazing with 1" IG(1/8" tempered exterior, 1/2" air space, 3/8" laminated interior),

inoperable test, sealed with duct tape, Glass temperature 75F

Specimen Area 19.81 Sq Ft Filler Area 120.19 Sq Ft Operator Kurt A. Golden





ATI No. 74366.01A **Date** 08/15/07

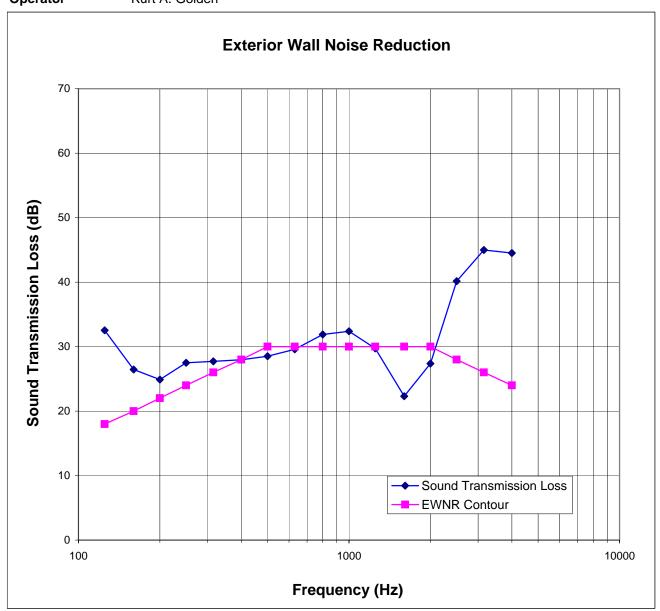
Client Therma-Tru Doors

Specimen Classic-Craft, Fiber-Classic and Smooth-Star, side hinged door with full light, impact

glazing with 1" IG(1/8" tempered exterior, 1/2" air space, 3/8" laminated interior),

inoperable test, sealed with duct tape, Glass temperature 75F

Specimen Area 19.81 Sq Ft **Filler Area** 120.19 Sq Ft **Operator** Kurt A. Golden





SOUND TRANSMISSION LOSS and EXTERIOR WALL NOISE REDUCTION

Architectural Testing

ASTM E90

ATI No. 74366.01B **Date** 08/15/07

Client Therma-Tru Doors

Specimen Classic-Craft, Fiber-Classic and Smooth-Star, side hinged door with full light, impact

glazing with 1" IG(1/8" tempered exterior, 1/2" air space, 3/8" laminated interior), operable

test, Glass temperature 75F

Specimen Area 19.81 Sq Ft Filler Area 120.19 Sq Ft Operator Kurt A. Golden

	Bkgrd	Absorp	Source	Receive	Filler	Specimen
Temp F	78.0	78.3	77.3	78.0	73.8	77.9
RH %	43.0	42.7	41 6	43.0	62.0	42 6

	Bkgrd	Absorp	Source	Receive	Filler	Specimen	95%	No. of	Trans
Freq	SPL	(Sabines	SPL	SPL	TL	TL	Conf	Defici-	Coef
(Hz)	(dB)	/Sq Ft)	(dB)	(dB)	(dB)	(dB)	Limit	encies	Diff
80	41.1	53.4	85.5	56.8	31.9	26	1.79	0	-0.3
100	43.0	57.3	87.5	60.3	35.8	24	3.09	0	5.4
125	42.2	49.6	93.4	59.8	43.1	31	2.69	0	5.7
160	47.2	55.9	95.0	65.3	46.3	25	1.46	0	13.2
200	48.2	55.9	99.6	71.2	51.3	24	0.74	0	19.6
250	41.0	56.9	100.8	70.5	51.5	26	1.57	0	18.0
315	37.6	60.2	99.1	67.3	56.6	27	0.70	0	21.8
400	35.8	61.5	98.8	66.0	60.0	28	0.60	0	24.3
500	34.2	62.9	99.7	66.6	59.0	28	0.59	0	23.0
630	27.6	61.7	102.0	69.9	63.1	27	0.99	0	28.1
800	27.0	64.2	102.0	69.5	65.0	27	0.48	0	29.7
1000	24.9	67.7	101.8	68.6	66.7	28	0.61	0	31.0
1250	25.0	72.4	105.2	72.7	73.8	27	0.44	2	39.1
1600	21.1	75.2	111.5	84.3	75.9	21	0.21	8	46.7
2000	15.1	80.3	107.1	75.7	75.7	25	0.24	4	42.5
2500	9.9	90.8	106.0	68.5	75.4	31	0.47	0	36.6
3150	8.2	108.6	106.8	66.3	76.9	33	0.32	0	35.9
4000	7.3	132.8	105.5	63.4	78.6	34	0.37	0	36.9
5000	7.4	168.4	103.7	60.9	80.5	33	0.45	0	39.2

STC Rating = 25 (Sound Transmission Class)

Deficiencies = 14 (Number of deficiencies versus contour curve)

OITC Rating = 26 (Outdoor/Indoor Transmission Class)

EWNR Rating= 29 (Exterior Wall Noise Reduction)

Note: The acoustical chambers are qualified for measurements down to 80 hertz.

Data reported below 80 hertz is for reference only.



Architectural Testing, Inc is accredited by the National Institute of Standards and Technology (NIST) under the National Voluntary Laboratory Accreditation Program for the specific test methods listed under lab code 200361. The laboratory's accreditation or test report in no way constitutes or implies product certification, approval, or endorsement by NIST. This test report applies only to the specimen that was tested.



ATI No. 74366.01B **Date** 08/15/07

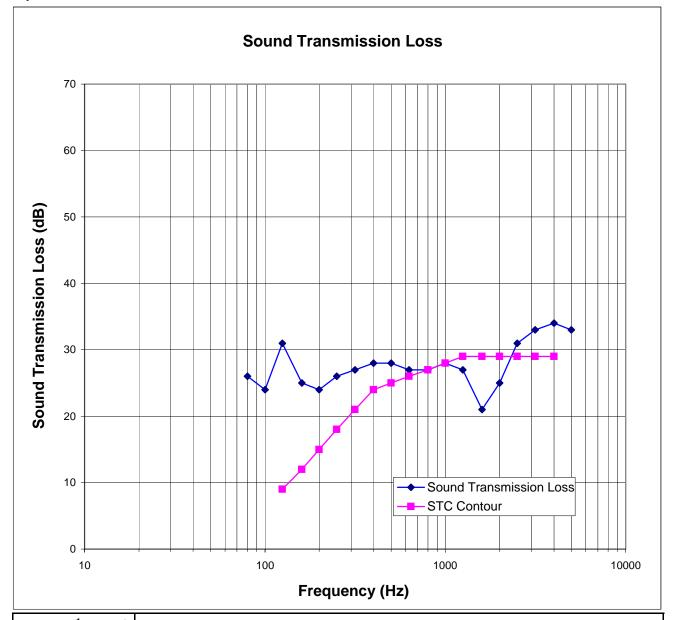
Client Therma-Tru Doors

Specimen Classic-Craft, Fiber-Classic and Smooth-Star, side hinged door with full light, impact

glazing with 1" IG(1/8" tempered exterior, 1/2" air space, 3/8" laminated interior),

operable test, Glass temperature 75F

Specimen Area 19.81 Sq Ft Filler Area 120.19 Sq Ft Operator Kurt A. Golden





Architectural Testing, Inc is accredited by the National Institute of Standards and Technology (NIST) under the National Voluntary Laboratory Accreditation Program for the specific test methods listed under lab code 200361. The laboratory's accreditation or test report in no way constitutes or implies product certification, approval, or endorsement by NIST. This test report applies only to the specimen that was tested.



ATI No. 74366.01B **Date** 08/15/07

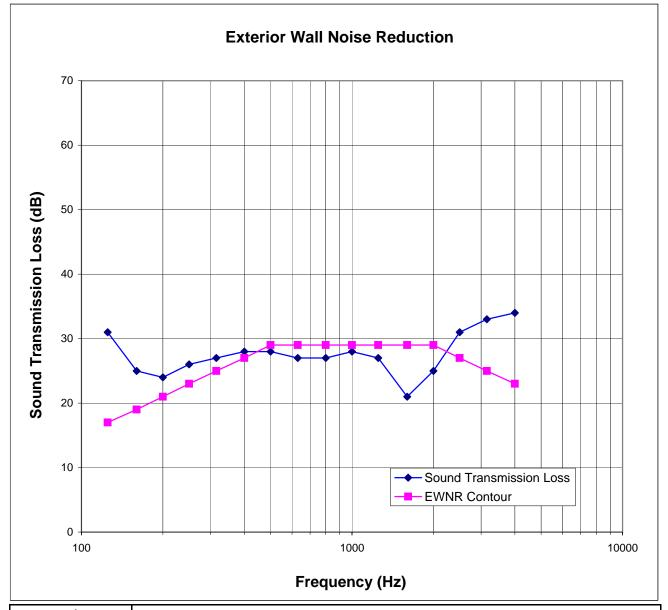
Client Therma-Tru Doors

Specimen Classic-Craft, Fiber-Classic and Smooth-Star, side hinged door with full light, impact

glazing with 1" IG(1/8" tempered exterior, 1/2" air space, 3/8" laminated interior), operable

test, Glass temperature 75F

Specimen Area 19.81 Sq Ft **Filler Area** 120.19 Sq Ft **Operator** Kurt A. Golden





Architectural Testing, Inc is accredited by the National Institute of Standards and Technology (NIST) under the National Voluntary Laboratory Accreditation Program for the specific test methods listed under lab code 200361. The laboratory's accreditation or test report in no way constitutes or implies product certification, approval, or endorsement by NIST. This test report applies only to the specimen that was tested.



Appendix C
Photographs



Leaf Cross Section at Lock Stile



Source Room View of Installed Specimen